| Princeton Plasma Physics Laboratory NSTX Experimental Proposal Title: Dependence of ELM Severity and Confinement on Boundary Shape | | | | |
|--|----------------------------|--------------------------------|---|--|
| OP-XP-526 | Revision: | (<i>Ref. OP-Al</i> Expiration | Effective Date: (<i>Ref. OP-AD-97</i>) Expiration Date: (2 yrs. unless otherwise stipulated) | |
| | PROPOSAL AP | | | |
| Author: S.M. Kaye, | R. Maingi, D. Gates | | Date 6/10/05 | |
| ATI – ET Group Le | ader: R. Maingi | | Date | |
| RLM - Run Coordin | ator: J. Menard | | Date | |
| Responsible Division | n: Experimental Research O | perations | | |
| | | | | |
| | | | | |
| MINOR MO | DDIFICATIONS (Approve | d by Experimental R | esearch Operations) | |

NSTX EXPERIMENTAL PROPOSAL

Boundary Shape Dependences

1. Overview of planned experiment

The goal of this experiment is to examine the severity of ELMs and dependence of energy confinement on plasma shape, most notably elongation and triangularity. Because of the scans involved in this XP, both topics can be addressed. Scans in both triangularity at fixed elongation, and the converse, will be performed. The experiment is planned to complete in 1 run day.

2. Theoretical/ empirical justification

ELM severity has been found to depend on plasma elongation. In experiments conducted in FY04, the plasma elongation and X-point height were varied simultaneously, but then independently, to determine that plasma elongation was the controlling factor, with ELM severity getting worse, and plasma stored energy decreasing, with increasing elongation (Fig. 1). In this set of discharges, neither triangularity or squareness was held fixed. Plasma confinement was also shown to be dependent on plasma boundary shape, with the confinement worsening with increased triangularity (Fig. 2). The source of this is not entirely ELMS, as this trend is observed even in ELM-free discharges, as can be seen in the figure.

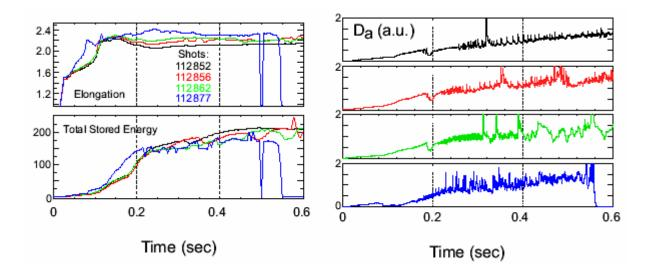


Fig. 1

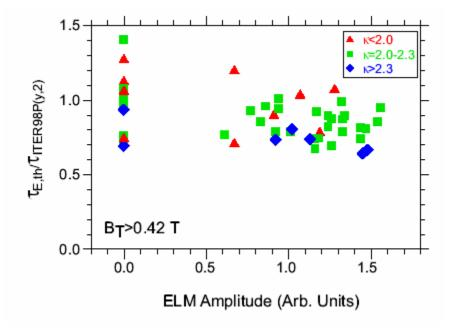


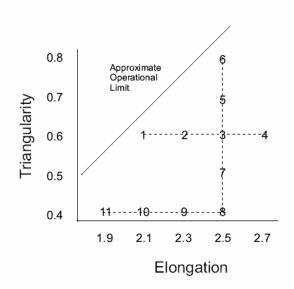
Fig. 2

3. Experimental run plan

In this experiment we will separate the effect of elongation and triangularity to address how ELM severity and plasma confinement varies with these parameters. Several scans at fixed elongation or triangularity are planned. The scan will start with a baseline shot of 115308/310 at an elongation of 2.1 and triangularity of 0.6 (800 kA). The first scan will be to increase kappa to the max (2.7) while keeping delta fixed. Then, delta will be scanned at fixed kappa, and finally, another kappa scan will be performed at lower delta. These scans can be done within the operating limits of the new PF1a coil. The run plan, in tabular form, is given below along with a schematic showing the shots in kappa-delta space. This XP would benefit from using rtEFIT, but after the rtEFIT XMP is completed.

| CASE | Карра | delta |
|-------|-------|-------|
| 1 | 2.1 | 0.6 |
| 2 | 2.3 | 0.6 |
| 3 | 2.5 | 0.6 |
| 4 | 2.7 | 0.6 |
| 5 | 2.5 | 0.7 |
| 6* | 2.5 | 0.8 |
| 7 | 2.5 | 0.5 |
| 8^* | 2.5 | 0.4 |
| 9 | 2.3 | 0.4 |
| 10 | 2.1 | 0.4 |
| 11 | 1.9 | 0.4 |

* Power scan to be performed - First three sources, then 1 source (A or B, whichever is on earlier)



Several shots may need to be taken at given conditions in order to obtain enough data for good stability and transport analysis.

4. Required machine, NBI, RF, CHI and diagnostic capabilities

No special capabilities are needed. The edge stability analysis to be done in support of this XP would benefit from high resolution MPTS implementation, but it may be more important to get a first cut through the space before going back to diagnose specific conditions with this high resolution/edge capability. To be run after rtEFIT shape control XMP for rtEFIT use.

5. Planned analysis

EFIT, TRANSP, Edge stability (ELITE)

6. Planned publication of results

Presented at meetings, and published in a refereed journal.

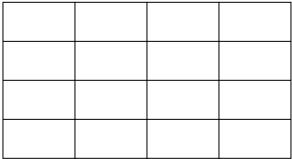
PHYSICS OPERATIONS REQUEST

Boundary Shape Dependences

OP-XP-526

| Machine conditions (sp | becify ranges as ap | opropriate) | |
|---------------------------------|---------------------|--------------------|---------------|
| I _{TF} (kA): 53 | Flattop start/s | stop (s): usual | |
| I _P (MA): 0.8 | Flattop start/s | stop (s): usual | |
| Configuration: Dou | ıble Null | | |
| Outer gap (m): | , In: | ner gap (m): | |
| Elongation κ: | , Tr | riangularity δ: | |
| Z position (m): | 0.00 | | |
| Gas Species: D, | Injector: M | lidplane | |
| NBI - Species: D, | Sources: A/B/C, | Voltage (kV): 90, | Duration (s): |
| ICRF – Power (MW | /):, Phasi | ing: Heating / CD, | Duration (s): |
| CHI: Off | | | |

- *Either:* List previous shot numbers for setup: **115308 with outer gap reduced by 2-3 cm for outer MPTS channels**
- *Or:* Sketch the desired time profiles, including inner and outer gaps, κ , δ , heating, fuelling, etc. as appropriate. Accurately label the sketch with times and values.



DIAGNOSTIC CHECKLIST

Boundary Dependences

OP-XP-526

| DiagnosticBolometer - tangential arrayBolometer array - divertorCHERSDivertor fast cameraDust detectorEBW radiometersEdge deposition monitorEdge pressure gaugesEdge rotation spectroscopyFast lost ion probes - IFLIPFast lost ion probes - SFLIPFiltered 1D camerasFilterscopesFIRETIPGas puff imagingHigh-k scatteringIntrared camerasInterferometer - 1 mmLangmuir probes - RF antennaMagnetics - DiamagnetismMagnetics - Flux loopsMagnetics - Pickup coilsMagnetics - RWM sensorsMirnov coils - high frequencyMirnov coils - high frequencyMirnov coils - biolidal arrayMirnov coils - toroidal arrayMustNeutral particle analyzerNeutron collimator | 5 | | |
|--|----------|--------|--|
| Bolometer array - divertorCHERSDivertor fast cameraDust detectorEBW radiometersEdge deposition monitorEdge pressure gaugesEdge rotation spectroscopyFast lost ion probes – IFLIPFast lost ion probes – SFLIPFiltered 1D camerasFilterscopesFIReTIPGas puff imagingHigh-k scatteringInfrared camerasInterferometer – 1 mmLangmuir probes - RF antennaMagnetics – DiamagnetismMagnetics – Elux loopsMagnetics – Nexter collsMagnetics - RWM sensorsMirnov coils – high frequencyMirnov coils – poloidal arrayMirnov coils – toroidal arrayMeutral particle analyzerNeutral particle analyzerNeutron Rate (2 fission, 4 scint) | | | |
| CHERSDivertor fast cameraDust detectorEBW radiometersEdge deposition monitorEdge pressure gaugesEdge rotation spectroscopyFast lost ion probes – IFLIPFast lost ion probes – SFLIPFiltered 1D camerasFilterscopesFIReTIPGas puff imagingHigh-k scatteringInfrared camerasInterferometer – 1 mmLangmuir probes - RF antennaMagnetics – DiamagnetismMagnetics – DiamagnetismMagnetics – Flux loopsMagnetics - Regowski coilsMagnetics - RWM sensorsMirnov coils – high frequencyMirnov coils – poloidal arrayMirnov coils – toroidal arrayMeutral particle analyzerNeutral particle analyzerNeutral particle analyzer | | L | |
| Divertor fast cameraDust detectorEBW radiometersEdge deposition monitorEdge pressure gaugesEdge rotation spectroscopyFast lost ion probes – IFLIPFast lost ion probes – SFLIPFiltered 1D camerasFilterscopesFIReTIPGas puff imagingHigh-k scatteringInfrared camerasInterferometer – 1 mmLangmuir probes - RF antennaMagnetics – DiamagnetismMagnetics – Flux loopsMagnetics – Diekup coilsMagnetics - RWM sensorsMirnov coils – high frequencyMirnov coils – poloidal arrayMirnov coils – toroidal arrayMeutral particle analyzerNeutral particle analyzerNeutron Rate (2 fission, 4 scint) | 5 | • | |
| Dust detectorEBW radiometersEdge deposition monitorEdge pressure gaugesEdge rotation spectroscopyFast lost ion probes – IFLIPFast lost ion probes – SFLIPFiltered 1D camerasFilterscopesFIReTIPGas puff imagingHigh-k scatteringInfrared camerasInterferometer – 1 mmLangmuir probes - RF antennaMagnetics – DiamagnetismMagnetics – Flux loopsMagnetics – Nexter collsMagnetics - RWM sensorsMirnov coils – high frequencyMirnov coils – toroidal arrayMSENeutral particle analyzerNeutron Rate (2 fission, 4 scint) | 1 | | |
| EBW radiometersEdge deposition monitorEdge pressure gaugesEdge rotation spectroscopyFast lost ion probes – IFLIPFast lost ion probes – SFLIPFiltered 1D camerasFilterscopesFIReTIPGas puff imagingHigh-k scatteringInfrared camerasInterferometer – 1 mmLangmuir probes - RF antennaMagnetics – DiamagnetismMagnetics – DiamagnetismMagnetics – Flux loopsMagnetics - Regowski coilsMagnetics - RWM sensorsMirnov coils – high frequencyMirnov coils – toroidal arrayMsENeutral particle analyzerNeutral particle analyzer | | | |
| Edge deposition monitorEdge pressure gaugesEdge rotation spectroscopyFast lost ion probes – IFLIPFast lost ion probes – SFLIPFiltered 1D camerasFilterscopesFIReTIPGas puff imagingHigh-k scatteringInfrared camerasInterferometer – 1 mmLangmuir probes - RF antennaMagnetics – DiamagnetismMagnetics – DiamagnetismMagnetics – Flux loopsMagnetics - Regowski coilsMagnetics - RWM sensorsMirnov coils – high frequencyMirnov coils – poloidal arrayMSENeutral particle analyzerNeutron Rate (2 fission, 4 scint) | | | |
| Edge pressure gaugesEdge rotation spectroscopyFast lost ion probes – IFLIPFast lost ion probes – SFLIPFiltered 1D camerasFilterscopesFIReTIPGas puff imagingHigh-k scatteringInfrared camerasInterferometer – 1 mmLangmuir probes - PFC tilesLangmuir probes - RF antennaMagnetics – DiamagnetismMagnetics – Flux loopsMagnetics – Segowski coilsMagnetics - RWM sensorsMirnov coils – high frequencyMirnov coils – toroidal arrayMSENeutral particle analyzerNeutron Rate (2 fission, 4 scint) | | | |
| Edge rotation spectroscopyFast lost ion probes – IFLIPFast lost ion probes – SFLIPFiltered 1D camerasFilterscopesFIReTIPGas puff imagingHigh-k scatteringInfrared camerasInterferometer – 1 mmLangmuir probes - PFC tilesLangmuir probes - RF antennaMagnetics – DiamagnetismMagnetics – Flux loopsMagnetics – Pickup coilsMagnetics - Rogowski coilsMagnetics - RWM sensorsMirnov coils – high frequencyMirnov coils – toroidal arrayMSENeutral particle analyzerNeutron Rate (2 fission, 4 scint) | | | |
| Fast lost ion probes – IFLIPFast lost ion probes – SFLIPFiltered 1D camerasFilterscopesFIReTIPGas puff imagingHigh-k scatteringInfrared camerasInterferometer – 1 mmLangmuir probes - PFC tilesLangmuir probes - RF antennaMagnetics – DiamagnetismMagnetics – Flux loopsMagnetics – Pickup coilsMagnetics - Rogowski coilsMagnetics - RWM sensorsMirnov coils – high frequencyMirnov coils – toroidal arrayMSENeutral particle analyzerNeutron Rate (2 fission, 4 scint) | | ۲ ۲ | Only available by special request of T. Biewer @ MIT |
| Fast lost ion probes – SFLIPFiltered 1D camerasFilterscopesFIReTIPGas puff imagingHigh-k scatteringInfrared camerasInterferometer – 1 mmLangmuir probes - PFC tilesLangmuir probes - RF antennaMagnetics – DiamagnetismMagnetics – Flux loopsMagnetics – Pickup coilsMagnetics - RWM sensorsMirnov coils – high frequencyMirnov coils – toroidal arrayMSENeutral particle analyzerNeutron Rate (2 fission, 4 scint) | | • | |
| Filtered 1D camerasFilterscopesFIReTIPGas puff imagingHigh-k scatteringInfrared camerasInterferometer – 1 mmLangmuir probes - PFC tilesLangmuir probes - RF antennaMagnetics – DiamagnetismMagnetics – Flux loopsMagnetics – Pickup coilsMagnetics - Rogowski coilsMagnetics - RWM sensorsMirnov coils – high frequencyMirnov coils – toroidal arrayMSENeutral particle analyzerNeutron Rate (2 fission, 4 scint) | | | |
| FilterscopesFIReTIPGas puff imagingHigh-k scatteringInfrared camerasInterferometer – 1 mmLangmuir probes - PFC tilesLangmuir probes - RF antennaMagnetics – DiamagnetismMagnetics – Flux loopsMagnetics – Pickup coilsMagnetics - Rogowski coilsMagnetics - RWM sensorsMirnov coils – high frequencyMirnov coils – toroidal arrayMSENeutral particle analyzerNeutron Rate (2 fission, 4 scint) | | | |
| FIReTIPGas puff imagingHigh-k scatteringInfrared camerasInterferometer – 1 mmLangmuir probes - PFC tilesLangmuir probes - RF antennaMagnetics – DiamagnetismMagnetics – Flux loopsMagnetics – Flux loopsMagnetics – Pickup coilsMagnetics - Rogowski coilsMagnetics - RWM sensorsMirnov coils – high frequencyMirnov coils – toroidal arrayMSENeutral particle analyzerNeutron Rate (2 fission, 4 scint) | 1 | | |
| Gas puff imagingHigh-k scatteringInfrared camerasInterferometer – 1 mmLangmuir probes - PFC tilesLangmuir probes - RF antennaMagnetics – DiamagnetismMagnetics – Flux loopsMagnetics – Locked modesMagnetics – Pickup coilsMagnetics - RWM sensorsMirnov coils – high frequencyMirnov coils – toroidal arrayMSENeutral particle analyzerNeutron Rate (2 fission, 4 scint) | | L | |
| High-k scatteringInfrared camerasInterferometer – 1 mmLangmuir probes - PFC tilesLangmuir probes - RF antennaMagnetics – DiamagnetismMagnetics – Flux loopsMagnetics – Flux loopsMagnetics – Pickup coilsMagnetics - Rogowski coilsMagnetics - RWM sensorsMirnov coils – high frequencyMirnov coils – toroidal arrayMSENeutral particle analyzerNeutron Rate (2 fission, 4 scint) | | ۲ ۲ | |
| Infrared camerasInterferometer - 1 mmLangmuir probes - PFC tilesLangmuir probes - RF antennaMagnetics - DiamagnetismMagnetics - Flux loopsMagnetics - Locked modesMagnetics - Pickup coilsMagnetics - Rogowski coilsMagnetics - RWM sensorsMirnov coils - high frequencyMirnov coils - toroidal arrayMSENeutral particle analyzerNeutron Rate (2 fission, 4 scint) | | - | |
| Interferometer – 1 mmLangmuir probes - PFC tilesLangmuir probes - RF antennaMagnetics – DiamagnetismMagnetics – Flux loopsMagnetics – Flux loopsMagnetics – Pickup coilsMagnetics - Rogowski coilsMagnetics - RWM sensorsMirnov coils – high frequencyMirnov coils – toroidal arrayMSENeutral particle analyzerNeutron Rate (2 fission, 4 scint) | | | |
| Langmuir probes - PFC tiles Langmuir probes - RF antenna Magnetics - Diamagnetism Magnetics - Flux loops Magnetics - Locked modes Magnetics - Pickup coils Magnetics - Rogowski coils Magnetics - RWM sensors Mirnov coils - high frequency Mirnov coils - toroidal array MSE Neutral particle analyzer Neutron Rate (2 fission, 4 scint) | | | |
| Langmuir probes - RF antennaMagnetics - DiamagnetismMagnetics - Flux loopsMagnetics - Locked modesMagnetics - Pickup coilsMagnetics - Rogowski coilsMagnetics - RWM sensorsMirnov coils - high frequencyMirnov coils - poloidal arrayMirnov coils - toroidal arrayMSENeutral particle analyzerNeutron Rate (2 fission, 4 scint) | | | |
| Magnetics – DiamagnetismMagnetics – Flux loopsMagnetics – Locked modesMagnetics – Pickup coilsMagnetics - Rogowski coilsMagnetics - RWM sensorsMirnov coils – high frequencyMirnov coils – poloidal arrayMirnov coils – toroidal arrayMSENeutral particle analyzerNeutron Rate (2 fission, 4 scint) | | | |
| Magnetics – Flux loopsMagnetics – Locked modesMagnetics – Pickup coilsMagnetics - Rogowski coilsMagnetics - RWM sensorsMirnov coils – high frequencyMirnov coils – poloidal arrayMirnov coils – toroidal arrayMSENeutral particle analyzerNeutron Rate (2 fission, 4 scint) | 5 | | |
| Magnetics – Locked modesMagnetics – Pickup coilsMagnetics - Rogowski coilsMagnetics - RWM sensorsMirnov coils – high frequencyMirnov coils – poloidal arrayMirnov coils – toroidal arrayMSENeutral particle analyzerNeutron Rate (2 fission, 4 scint) | 1 | | |
| Magnetics – Pickup coilsMagnetics - Rogowski coilsMagnetics - RWM sensorsMirnov coils – high frequencyMirnov coils – poloidal arrayMirnov coils – toroidal arrayMSENeutral particle analyzerNeutron Rate (2 fission, 4 scint) | | L | |
| Magnetics - Rogowski coilsMagnetics - RWM sensorsMirnov coils - high frequencyMirnov coils - poloidal arrayMirnov coils - toroidal arrayMSENeutral particle analyzerNeutron Rate (2 fission, 4 scint) | 5 | • | |
| Magnetics - RWM sensors Mirnov coils – high frequency Mirnov coils – poloidal array Mirnov coils – toroidal array MSE Neutral particle analyzer Neutron Rate (2 fission, 4 scint) | 1 | | |
| Mirnov coils – high frequency Mirnov coils – poloidal array Mirnov coils – toroidal array MSE Neutral particle analyzer Neutron Rate (2 fission, 4 scint) | | ſ | |
| Mirnov coils – poloidal array Mirnov coils – toroidal array MSE Neutral particle analyzer Neutron Rate (2 fission, 4 scint) | 5 | • | |
| Mirnov coils – toroidal array MSE Neutral particle analyzer Neutron Rate (2 fission, 4 scint) | 1 | | |
| MSE Neutral particle analyzer Neutron Rate (2 fission, 4 scint) | 5 | | |
| Neutral particle analyzer Neutron Rate (2 fission, 4 scint) | 1 | | |
| Neutron Rate (2 fission, 4 scint) | | | |
| | | | |
| | | | |
| Plasma TV | 1 | | |
| Reciprocating probe | | | |
| Reflectometer - FM/CW | | | |
| Reflectometer - fixed frequency homodyne | | | |
| Reflectometer - homodyne correlation | | | |
| Reflectometer - HHFW/SOL | | | |
| RF antenna camera | | | |
| RF antenna probe | | | |
| Solid State NPA | | | |
| SPRED | | | |
| Thomson scattering - 20 channel | 5 | | |
| Thomson scattering - 30 channel | <u>,</u> | | |
| Ultrasoft X-ray arrays | 1 | | |
| Ultrasoft X-ray arrays - 2 color | - | ſ | |
| Visible bremsstrahlung det. | | - | |
| Visible spectrometers (VIPS) | | | |
| X-ray crystal spectrometer - H | | | |
| X-ray crystal spectrometer - V | | | |
| X-ray pinhole camera | | | |
| | | | |
| | | | |