

Supported by



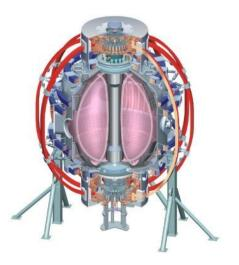
Resonant error field threshold with non-resonant braking

J.-K. Park,

J. E. Menard, C. Myer, S. P. Gerhardt, Z. R. Wang, ¹M. Lanctot, R. E. Bell, L. Delgado-Aparicio, ...

> Princeton Plasma Physics Laboratory ¹ General Atomics

> > NSTX-U ROF February 25, 2015





Culham Sci Ctr **U St. Andrews** York U Chubu U Fukui U Hiroshima U Hyogo U Kyoto U Kyushu U Kyushu Tokai U NIFS Niigata U **U** Tokyo JAEA Hebrew U loffe Inst **RRC Kurchatov Inst** TRINITI NFRI KAIST POSTECH ASIPP ENEA, Frascati CEA, Cadarache **IPP, Jülich IPP, Garching** ASCR, Czech Rep

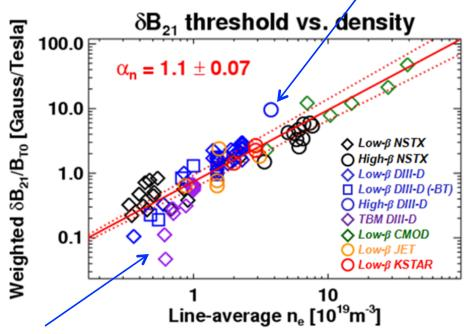
Columbia U CompX **General Atomics** FIU INL Johns Hopkins U LANL LLNL Lodestar MIT **Nova Photonics** New York U ORNL PPPL Princeton U Purdue U SNL Think Tank, Inc. **UC Davis UC** Irvine UCLA UCSD **U** Colorado **U Illinois U** Maryland **U** Rochester **U** Washington **U Wisconsin**

Error field threshold for locking can be significantly modified in the presence of external torque

- Error field threshold for locking without injection torque (Ohmic scaling) shows fairly robust correlation with density
 - Data from different errors, coils, devices, were successfully combined when the total resonant field driving islands is used to measure error field amplitude

Outlier#1: Injection torque by NBI

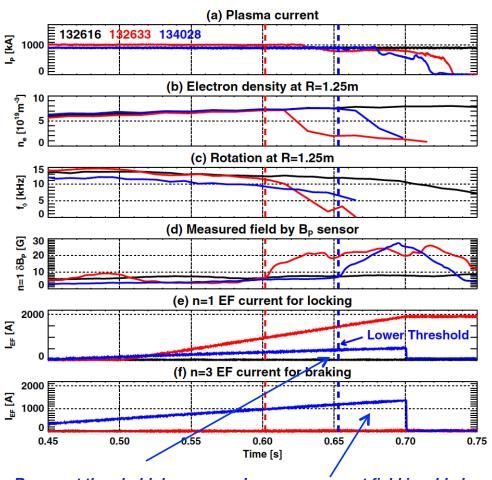
• However, external torque can significantly change error field threshold



Outlier#2: Counter-torque by TBM

2

Error field threshold in the presence of non-resonant braking torque needs to be quantified in NSTX-U



Resonant threshold decreases when non-resonant field is added

- In H-mode NSTX, n=1 locking threshold decreased significantly by n=3 braking
- Q: How to quantify and predict the effects of braking? Rotation (torque), shear or non-resonant field spectrum (critical to MDC-19)?

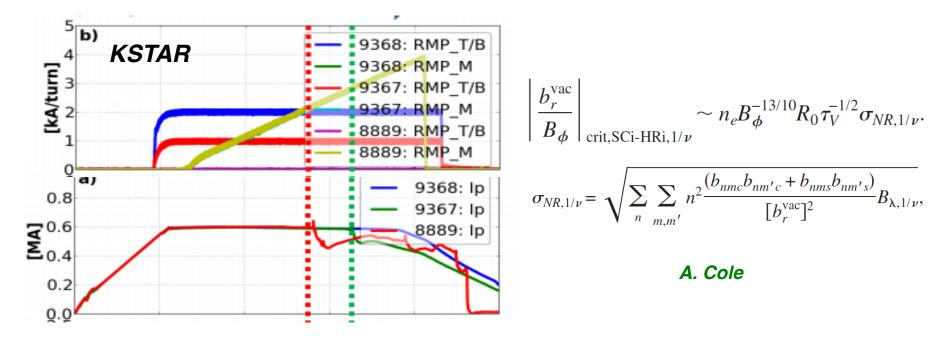
$$\left(\frac{\delta B_{21}}{B_{T0}}\right)_{\omega} \cong \left(\frac{\delta B_{21}}{B_{T0}}\right) \times \left(0.22\frac{\omega_{\phi}}{\omega_{D}}\right)^{1.46}$$

 Important clue can be obtained if the same level of rotation or rotation shear can be created by n=2 and n=3, with variations in NBIs

3

Non-resonant braking effects on error field threshold may or may not be different in Ohmic plasmas

- KSTAR n=1 locking experiments with n=2 braking showed
 - Disruption by locking can be delayed or mitigated by n=2 braking
 - However, earlier locking onset is actually claimed
 - On the other hand, theory predicts locking threshold increase (delayed locking)



• Easy to test this in NSTX-U with 6 SPAs

Shot plan (1 day)

- Ohmic plasmas (0.5 day) in earlier month of operation
 - After n=1 compass scan (Myer)
 - Ramp up n=1 (<1kA/s) until locking</p>
 - Apply 0.5-2kA n=3 and n=2, and ramp up n=1 until locking
 - Try to facilitate passive CHERS
 - Increase density (x2) with gas puffing if possible and repeat the above
- NBI plasmas (0.5 day)
 - Use relatively mild target (1MA, 0.5-0.65T)
 - Measure n=1 threshold
 - Apply 4-step n=3 field and measure rotation and profile
 - Repeat 4-step field with n=2
 - Determine two rotation levels that are producible by both n=3 and n=2, and ramp n=1 until locking to measure threshold

5