

Supported by



Error Field Correction in NSTX-U

Coll of Wm & Mary Columbia U CompX **General Atomics** FIU INL Johns Hopkins U LANL LLNL Lodestar MIT Lehigh U **Nova Photonics** ORNL PPPL **Princeton U** Purdue U SNL Think Tank. Inc. **UC Davis UC** Irvine UCLA UCSD **U** Colorado **U Illinois U** Maryland **U** Rochester **U** Tennessee **U** Tulsa **U** Washington **U Wisconsin** X Science LLC

Clayton E. Myers S. P. Gerhardt, J.-K. Park, J. E. Menard, J. Berkery


> NSTX-U Research Forum MS TSG Breakout Session February 25, 2015



Culham Sci Ctr York U Chubu U Fukui U Hiroshima U Hyogo U Kyoto U Kyushu U Kyushu Tokai U NIFS Niigata U **U** Tokyo JAEA Inst for Nucl Res, Kiev loffe Inst TRINITI Chonbuk Natl U NFRI KAIST POSTECH Seoul Natl U ASIPP CIEMAT FOM Inst DIFFER ENEA, Frascati CEA. Cadarache **IPP, Jülich IPP, Garching** ASCR, Czech Rep

Error Field Considerations for NSTX-U

- New PF5 mechanical supports
 - Previous *n*=1,3 spectrum modified (worse?)
 - New supports could produce n=2 component
- New CS → modified/absent OH×TF
 - New coaxial OH leads should alleviate the previous OH×TF error fields
- Vacuum vessel modifications
 - New J/K cap for NB2 → non-axisymmetric EFs during current ramp?
 - New NB armor inside vessel
- Unanticipated EF sources are possible or even probable



New Bay J Port

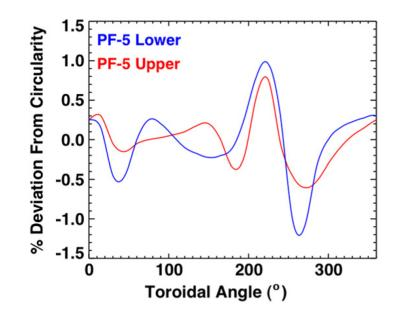
Preparation for Plasma Operations

Coil shape measurements

- Physically measure the PF3/4/5 coil shapes prior to plasma operations
- Characterize deviation from 2010 measurements (see right)

AC vacuum shots

- Fire during magnetics calibration
- Assess axisymmetry of vessel eddy currents during the ramp phase
- Important for assessing the impact of vessel changes on low-density startup



Gerhardt et al., PPCF 52 104003 (2010)

Compass Scan Error Field XPs

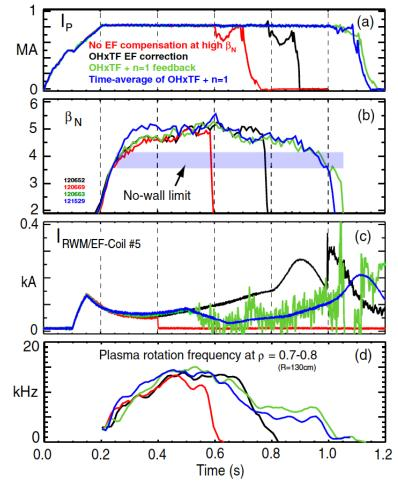
- Goal: Assess NSTX-U error fields at low and then high β
- Error Field XP #1: Low-β, low-density locked mode studies
 - *n*=1 compass scans at multiple phases and amplitudes
 - Should run early in the campaign (the RWM sensors are required)
 - Diagnose with locked modes + disruptions (rotation available?)
 - Quick look at n=2,3 time permitting
 - Applications for low-density startup \rightarrow ASC long pulse XP

Compass Scan Error Field XPs

- Goal: Assess NSTX-U error fields at low and then high β
- Error Field XP #1: Low- β , low-density locked mode studies
 - n=1 compass scans at multiple phases and amplitudes
 - Should run early in the campaign (the RWM sensors are required)
 - Diagnose with locked modes + disruptions (rotation available?)
 - Quick look at n=2,3 time permitting
 - Applications for low-density startup \rightarrow ASC long pulse XP
- Error Field XP #2: High-β *n*=1,2,3 compass scans
 - Intra-shot modulation and/or "spiral" n=1,2 scans
 - Diagnose with both rotation and locked modes + disruptions
 - Best if run with inter-shot rotation data \rightarrow beam constraints?
 - Flip *n*=3 polarity and scan amplitude to compare to NSTX [Gerhardt 2010]
 - Apply sufficient *n*=3 amplitude for magnetic braking (Berkery/Columbia)

Dynamic Error Field Correction XP

- Previous results
 - Longest NSTX discharges achieved with real time *n*=1 EF correction
 - Standard component of NSTX operation
- Error Field XP #3: Optimization of PID dynamic error field correction
 - The mode ID upgrade (miu) algorithm corrects for static and AC pickup on the RWM sensors
 - Tune the amplitudes, phases, and gains in the miu-based PID feedback algorithm
 - Utilize low pass filter (already available in PCS) to isolate the effect of rtEFC from RWM control



J. E. Menard, et al., NF 50, 045008 (2010)





Supported by



Identification of q profiles that avoid *n*=1 core kink/tearing modes

Coll of Wm & Mary Columbia U CompX **General Atomics** FIU INL Johns Hopkins U LANL LLNL Lodestar MIT Lehigh U **Nova Photonics** ORNL PPPL **Princeton U** Purdue U SNL Think Tank. Inc. **UC Davis UC** Irvine UCLA UCSD **U** Colorado **U Illinois U** Maryland **U** Rochester **U** Tennessee **U** Tulsa **U** Washington **U Wisconsin** X Science LLC

Clayton E. Myers S. P. Gerhardt, D. Boyer, D. Brennan, J. E. Menard

> NSTX-U Research Forum MS TSG Breakout Session February 25, 2015



Culham Sci Ctr York U Chubu U Fukui U Hiroshima U Hyogo U Kyoto U Kyushu U Kyushu Tokai U NIFS Niigata U **U** Tokvo JAEA Inst for Nucl Res. Kiev loffe Inst TRINITI Chonbuk Natl U NFRI KAIST POSTECH Seoul Natl U ASIPP CIEMAT FOM Inst DIFFER ENEA, Frascati CEA. Cadarache **IPP, Jülich IPP, Garching** ASCR, Czech Rep

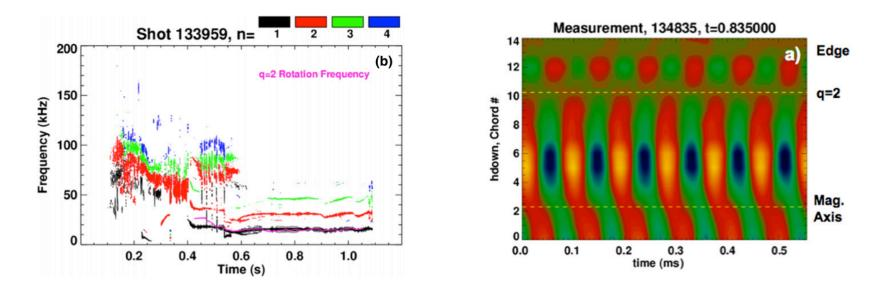
Office of

Science

Background

Many NSTX plasmas suffered from n=1 core kink/tearing modes:

- Modes rotated at the frequency of the q=2 surface.
- Could be triggered by ELMs, EPMs, or were "triggerless"
- Modes had clear core 1/1 part along with 2/1 part.
- Tended to onset as q_{min} approached 1.
- Dropped confinement and redistributed current.



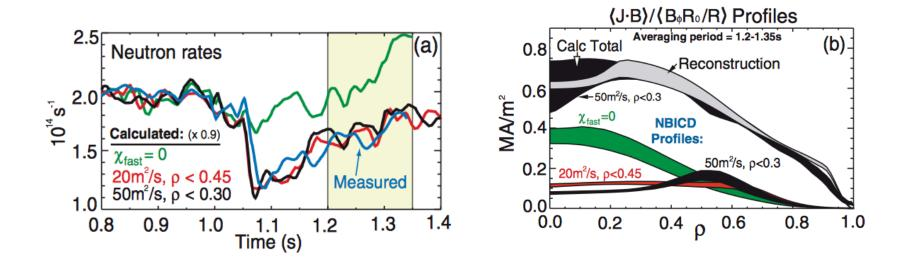
S. P. Gerhardt, et al., Nuclear Fusion 51, 073031 (2011)

🔘 NSTX-U

Background

Many NSTX plasmas suffered from n=1 core kink/tearing modes:

- Modes rotated at the frequency of the q=2 surface.
- Could be triggered by ELMs, EPMs, or were "triggerless"
- Modes had clear core 1/1 part along with 2/1 part.
- Tended to onset as q_{min} approached 1.
- Dropped confinement and redistributed current.



J. E. Menard, et al., PRL 97, 095002 (2006)

🔘 NSTX-U

- Maintain the right amount of rotation shear
- Avoid disturbances in the plasma.
 - Avoid ELMs \rightarrow One of the ways that lithium helps
 - Avoid EPMs \rightarrow Keep the density high enough
- Get the right q-profile:
 - The value of q_{min} is important
 - The value of q-shear is important for the ideal stability.



This proposal: Use 2nd beam to assess conditions for avoiding these modes

- Step 1: Piggyback on the dedicated beam tangency XP
- Step 2: Asses stability as q_{min} approaches 1:
 - Attempt to pick different current profiles that relax to values $q_{min} >= 1$
 - Potentially vary the ramp rate and or early heating to modify the q-shear as the profile evolves.
 - Repeat at two different beam powers to separate betaN/betaP effects
 - Other constraints
 - Fix betaN (or at least, fix the beam power) within the scan.
 - Use braking to maintain the same rotation parameters?
 - Use lithium to eliminate ELMs?
- Step 3: Theory
 - Work with M3D-C1, NIMROD teams?
 - For example: compare changes in core mode character with proximity to q_{min}=1

D. P. Brennan, et al., NF 52, 033004 (2012)

