Characterization of Fast Ion Power Absorption of HHFW in NSTX

A. L. Rosenberg, J. E. Menard, J.R. Wilson, S. Medley, R. Andre, D. Darrow,
R. Dumont, B. P. LeBlanc, C. K. Phillips, M. Redi, *Princeton Plasma Physics Laboratory*, T. K. Mau, *University of California – San Diego*, R. W. Harvey, *CompX*, E. F Jaeger, P. M. Ryan, D. W. Swain, *Oak Ridge National Laboratory*, J. Egedal – *MIT*, and the NSTX Team

15th Topical Conference on RF in Plasmas Grand Teton National Park, Wyoming May 19-21, 2003

Introduction and Motivation



- Ion absorption critically important to assessing viability of HHFW to heat and drive current in STs
- Experimental evidence of HHFW interaction with NBI
 - Neutral Particle Analyzer (NPA) scannable at midplane
 - neutron rates, Fast Lost Ion probes
- Thompson scattering measures T_e, n_e profiles
 - X-ray Crystal Spectroscopy measures peak T_i
- Computational evidence
 - HPRT, TRANSP, CURRAY, AORSA, METS

NSTX Utilizes the TFTR ICRF system



• 30 MHz Frequency corresponds to $\omega/\Omega_D = 9-13$


• 6 MW from 6 Transmitters for up to 5 s

• 12 Element antenna with active phase control allows wide variety of wave spectra

$$- k_{\parallel} = \pm 3-14 \text{ m}^{-1}$$

HHFW 12 element antenna array

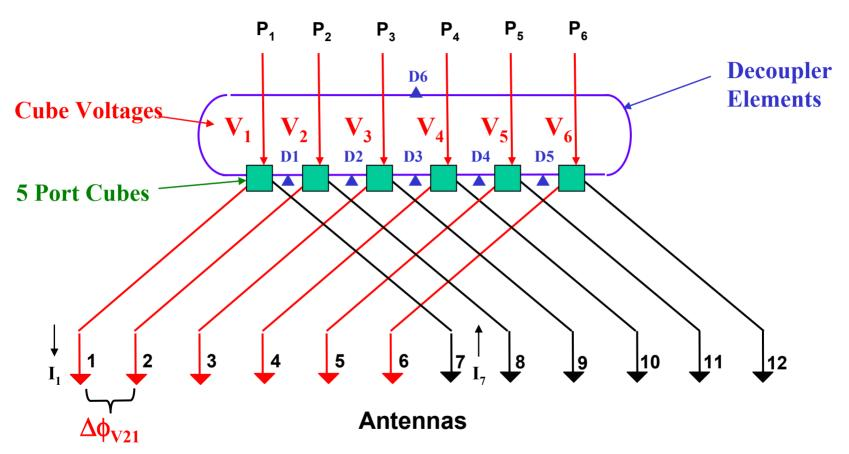




- Antenna takes up almost 90° toroidally
- Provides high power capability with good spectral selectivity

Phase Feedback Control Configuration

RF Power Sources

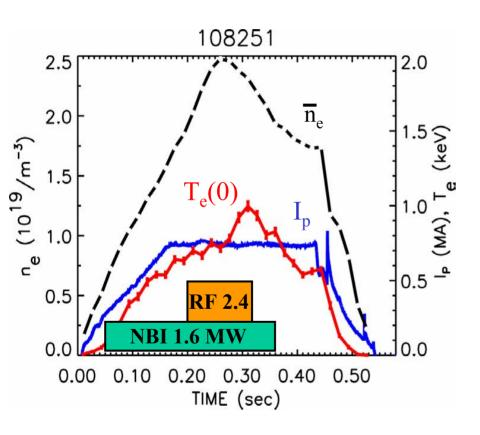


- Digital based phase feedback control is used to set the phase between the voltages of antenna elements 1 through 6
- Decouplers compensate for large mutual coupling between elements and facilitate phase control

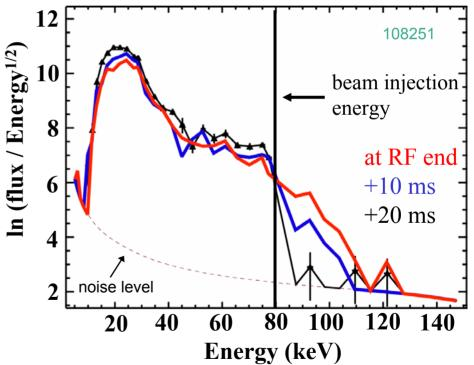
HHFW can generate a fast ion tail with NBI







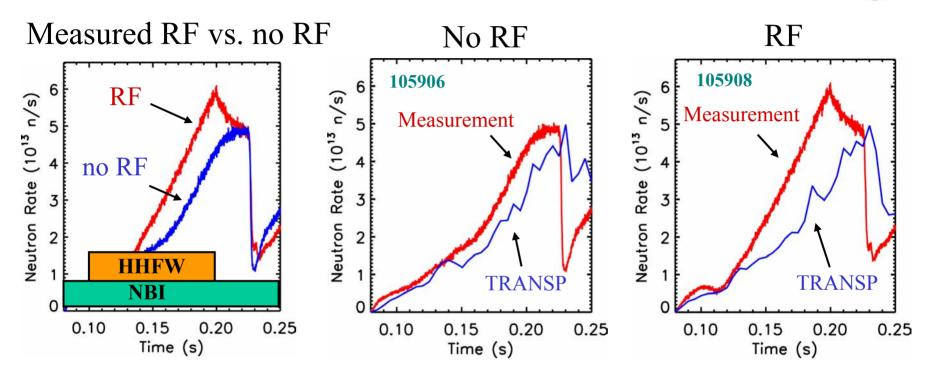
- D⁺ tail extends to 130 keV
- Tail saturates in time during HHFW



• Tail decays on collisional time scale

HHFW enhances neutron rate

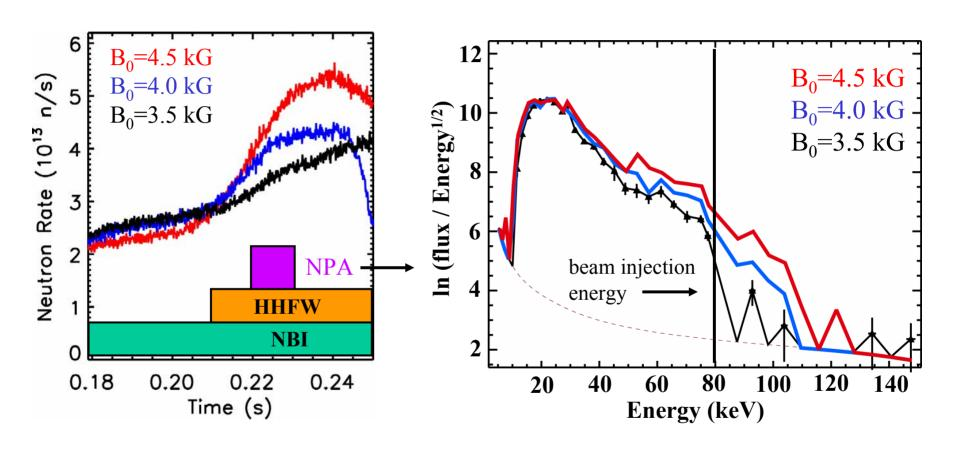




- After RF turnoff, rate decays close to measured and predicted no RF value
- TRANSP neutron rate predictions without RF input fall shorter than measured rate for RF shot

Tail reduced with lower B-field, higher β_t





- Larger β_t promotes greater off-axis electron absorption
- Reduces fraction of power available to core fast ion population

Ion loss with lower B-field can't account for reduction in tail



- Two codes used to check ion loss at B₀=4.5 kG vs. 3.5 kG for 80-120 keV ions
- CONBEAM Egedal (MIT-PSFC)

- Loss fraction at 120 keV $B_0 = 4.5 \text{ kG}: 21\%$ $B_0 = 3.5 \text{ kG}: 25\%$

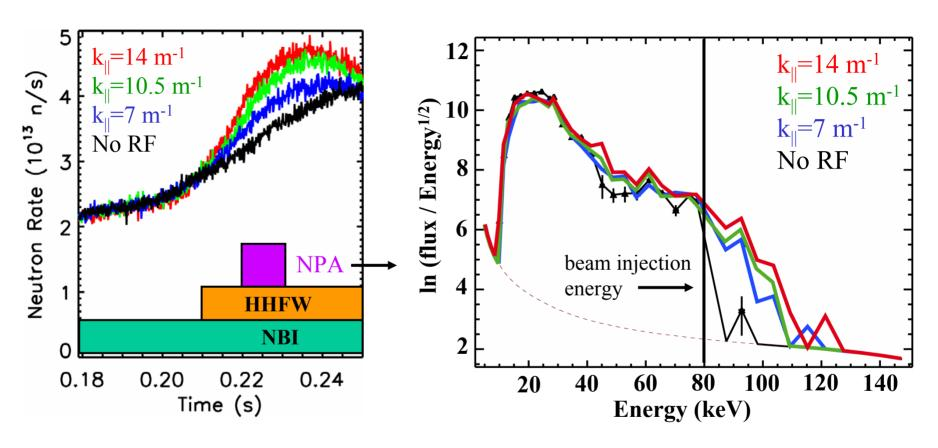
• EIGOL – Darrow (PPPL)

- Loss fraction at 120 keV $B_0 = 4.5 \text{ kG}$: 17% $B_0 = 3.5 \text{ kG}$: 23%

- Small change in loss fraction insignificant compared to major tail reduction
 - More likely an RF effect

k_{\parallel} has little observed effect on fast ions

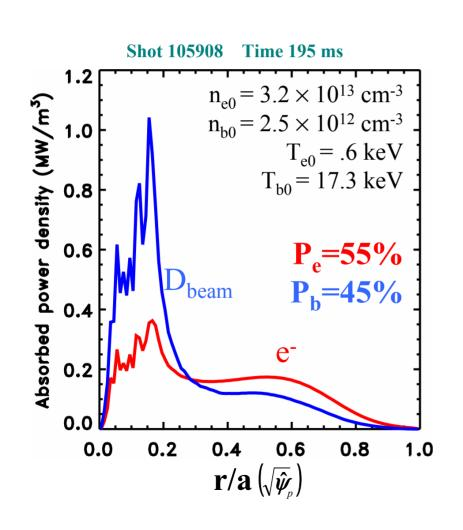




• Greater ion absorption predicted with lower k_{\parallel} , but surprisingly little variation in tail, small neutron enhancement with higher k_{\parallel}

Ray tracing predicts fast ion absorption competitive with electrons

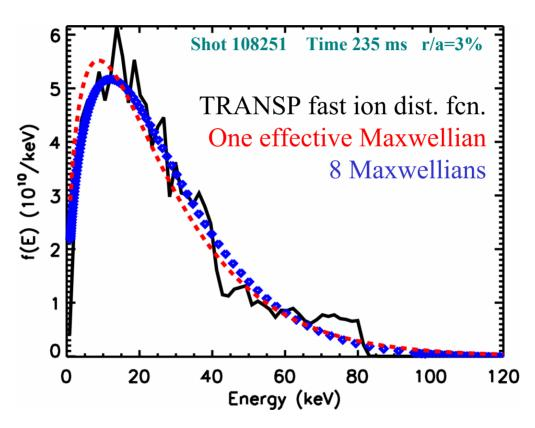




- HPRT computes hot plasma absorption over cold ion/hot electron ray path
- 25-50 rays used
- TRANSP output used as input for fast ion temp and density distribution
- Fast ions dominate central absorption, electrons further off-axis
- $T_{i,th} = 2 T_e (XCS)$, no thermal ion absorption

Effective Maxwellian a good approximation for fast ions

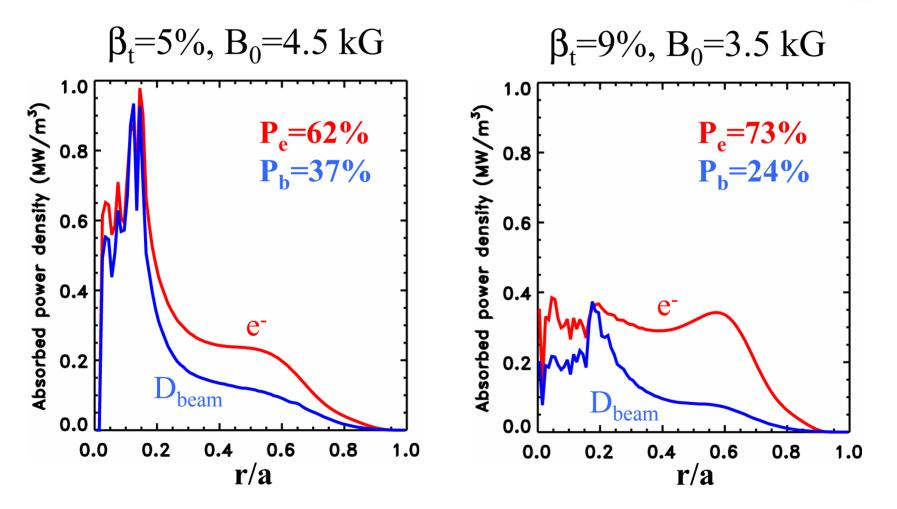




- One effective Maxellian, exactly matching TRANSP energy density and temp., fits f(E) well, though neutron rate off +20%
- More Maxwellians (including negative) can match all moments

Observation of less fast ion absorption at higher β_t consistent with theory





• Lower on-axis absorption for lower B, higher β_t predicted

HPRT Power Absorption



• Energy moment of Vlasov eq. + vector identities leads to [Menard, RF 1999]:

$$\frac{\partial}{\partial t} \int d^3 \mathbf{v} \frac{\mathbf{m}_s v^2}{2} f_s + \nabla \cdot \int d^3 \mathbf{v} \frac{\mathbf{m}_s v^2}{2} \mathbf{v} f_s = \mathbf{E} \cdot q_s \int d^3 \mathbf{v} \mathbf{v} f_s$$

• The first non-vanishing terms of this are:

$$\frac{\partial W_{ps}}{\partial t} + \nabla \cdot \mathbf{T}_{s} = \mathbf{E} \cdot \mathbf{j}_{s}$$

• Kinetic flux term is necessary if one uses the full hot, complex dielectric tensor

Clarifying Kinetic Flux



• In Stix (4-15)
$$\frac{\partial W}{\partial t} = \frac{1}{8\pi} \left[\omega \mathbf{E}^* \cdot \left(\mathbf{k}_i \cdot \frac{\partial}{\partial \mathbf{k}} \varepsilon_h \right) \cdot \mathbf{E} + \dots \right]$$

• In Stix (4-17,19)
$$\frac{\partial W}{\partial t} = -2\mathbf{k}_i \cdot \mathbf{T} + \dots$$
 $\mathbf{T} = -\frac{\omega}{16\pi} \mathbf{E}^* \cdot \frac{\partial}{\partial \mathbf{k}} \varepsilon_h \cdot \mathbf{E}$

- 1st important note Stix, p. 75: "In expression for **T**, the dot products are between \mathbf{E}^* and $\boldsymbol{\varepsilon}_h$, and $\boldsymbol{\varepsilon}_h$ and \mathbf{E} ."
- So, unambiguous T is: $T = -\frac{\omega}{16\pi} \frac{\partial}{\partial \mathbf{k}} \left(\mathbf{E}^* \cdot \boldsymbol{\varepsilon}_h \cdot \mathbf{E} \right)$
- Does (4-15) = (4-17)? Yes! However...

Only $\nabla \cdot \mathbf{T}$ is unique

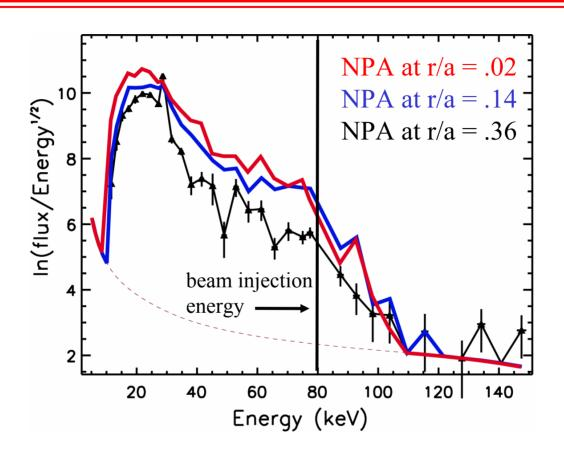


$$\mathbf{E}^* \cdot \left(\mathbf{k}_i \cdot \frac{\partial}{\partial \mathbf{k}} \mathbf{\epsilon}_h \right) \cdot \mathbf{E} \quad \text{also equals:} \quad \mathbf{k}_i \cdot \left[\frac{\partial}{\partial \mathbf{k}} \left(\mathbf{E}^* \cdot \mathbf{\epsilon}_h \cdot \mathbf{E} \right) + \mathbf{k}_i \times \text{anything} \right]$$

- So expression for **T** is *not unique*; only $\nabla \cdot \mathbf{T}$ well-defined
- Common loss-free plasma approximation of group velocity: $v_g = \frac{P+T}{W}$ is invalid, as is any expression which uses **T** in this form.
- 2nd important note: $\mathbf{E}^* \cdot \left(\mathbf{k}_i \cdot \frac{\partial}{\partial \mathbf{k}} \mathbf{\epsilon}_h \right) \cdot \mathbf{E} \neq \mathbf{k}_i \cdot \left(\mathbf{E}^* \cdot \frac{\partial}{\partial \mathbf{k}} \mathbf{\epsilon}_h \right) \cdot \mathbf{E}$
- RHS gets wrong cross derivatives wrt k

NPA scan indicates induced tail well off-axis





- Depletion in particle flux with NPA R_{tan} further off-axis
- Tail extends to same energy range
- Future: scan over wider range of r/a

Summary



- Clear RF-induced fast ion tail observed with NBI
- Neutron rate and modeling support interaction
 - Good agreement between HPRT, AORSA, CURRAY
- Tail formation suppressed with higher β_t
- Little effect with k_{||} observed
- Effective Maxwellians can represent fast ion f(E)
- Kinetic flux clarified